

## **Supplies**

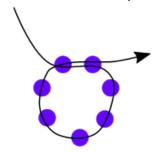
|       | 11/0 Seed Bead     | 9 g    |
|-------|--------------------|--------|
| 0     | 15/0 Seed Bead (A) | 2,5 g  |
|       | 15/0 Seed Bead (B) | 2,5 g  |
|       | 2 hole Cabochon    | 25 pcs |
| alaan |                    |        |

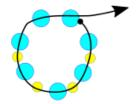
1 clasp

Fireline 0,12 mm 6lb smoke Needles 10/0 und 12/0

The bracelet has two layers. Both are beaded with spiral rope.

Cut 2,5 m Fireline. Thread a needle on both sides. String seven 11° seed beads and push them to the middle of your thread. Pass through the first two beads again.

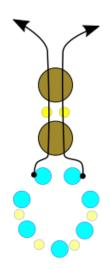




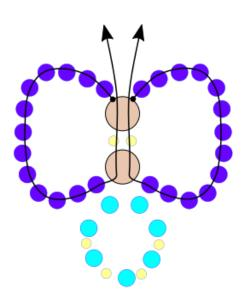
Sew through all the beads again, adding one 15° A after the first, second, third and fourth 11°.



Now you are working with both needles, one for each side. String one Cabochon (C), one 15° A and one C. Sew with the second needle through the unused hole, string one 15° A and sew through the second C. The beading on both sides of the bracelet is identical.



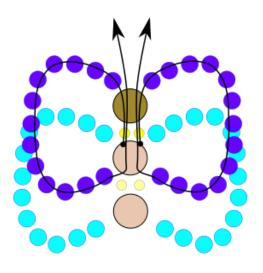


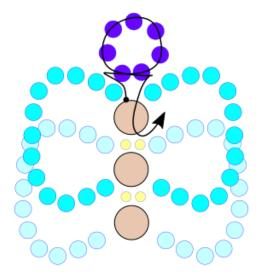


String thirteen 11° and pass through the C – A -C group. Repeat on the other side.



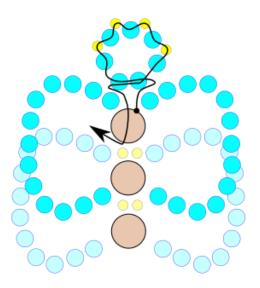
Repeat this step until the desired length is reached. String one 15° A, one C and thirteen 11°. Pass through the last C and the new added A and C.



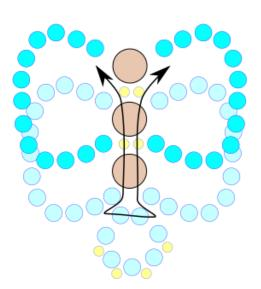


To finish the layer string seven 11°. Pass through the first two 11° again. Sew through the second hole of the cabochon. Then work the thread in.

Sew with the second thread through the first three 11°. Add one A in the next four gaps. Pass through the last two 11° and the second hole of the cabochon. Work the thread in.





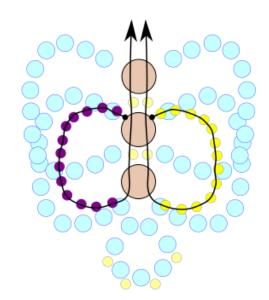


Add a second thread (2m length) in the beginning of the bracelet. Both sides have equal length.

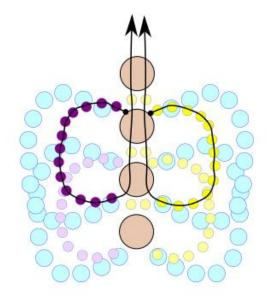
Thread a needle on both sides.



String thirteen 15° on both sides. On the right side all 15° are in color A and on the left side in color B. Pass through the C - A - C - A - C group







Repeat this until the end. Work the threads in. Add the clasp with split rings.



## **Congratulations!**

Your Double Trouble bracelet is finished.

Fmail:

info@beadadventure.com
Antje Hornig

As an alternative you can use RoundDuos instead of 2hole Cabochons.

